

MATERIALS

This list includes all the materials needed to complete all 8 PASSA Youth activities. The goal is to keep in mind everything that is required in order to plan properly from the beginning.

Here you will find: the **name of the material** (followed by an asterisk* if it is indispensable), activities in which it is used, a brief description of its use, some alternatives and the required amount.

For more information you can go to the relevant activity in the manual.



Flip chart*-ALL To draw and take notes Alternative: whiteboard, walls, windows, floor / **1 unit**

Diaital camera*-ALL

 $\begin{bmatrix} O \end{bmatrix}$ To document the activities and the products from each session Alternative: scanner / **minimum 1**

Pens, pencils & erasers*-ALL For drawing and taking notes / 1 set per participant

Colouring pencils*- ALL To colour illustrations / 1 box per subgroup

A5 paper-ALL*

To draw and take notes one ream (500 sheets)

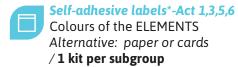


Containers*-Act 5.7

One small per subgroup and one big one to keep the rest of the materials / several units

Skein of yarn -Act 1,4

For energizer and game Alternative: twine, spool of thread. cord / 4 units







Illustrations A*-Act 1,3,4,5 See Annex 1 in the manual / 2 sets per subgroup













Adhesive tape*-Act 1,2,5,6 To paste illustrations on paper and paper on the wall Alternative: pins or thumb tacks / 5 - 10 rolls



Clay or play dough*-Act 2,3,5 Colours of the ELEMENTS / 1 kit per subgroup



Croquis of territory on B1 paper*-

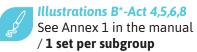
To plan the community visit / 1 unit



Miscellaneous*-Act 2,5 Buttons, stones, tooth picks, etc.

To build maps and prototypes / 1 kit per subgroup

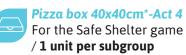
Ball -Act 3 Energizer / **1 unit**



Illustrations C*-Act 6 See Annex 1 in the manual /1 set per subgroup

Wooden sticks 20cm*-Act 4 For the Safe Shelter game /30 units per subgroup

Elastic bands*-Act 4 For the Safe Shelter game 50 units per subgroup





For the Safe Shelter game 2 units



Computers or tablets*-ALL To work with the PASSA Youth Digital Track Alternative: mobile phones / minimum 1 per volunteer and 1 for the artist; ideal 1 per subgroup

Internet connection -ALL

If the venue where the PASSA Group is meeting has internet access, you will benefit from the use of additional digital tools

Projector -ALL



To project from the computer, tablet or mobile phone / 1 unit

Speakers -ALL



For the audio of the audiovisual material that is projected to the group / 1 set

